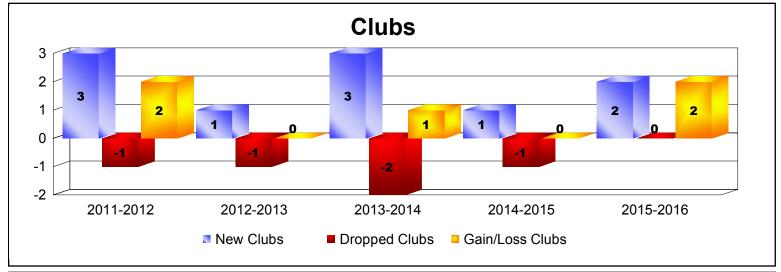
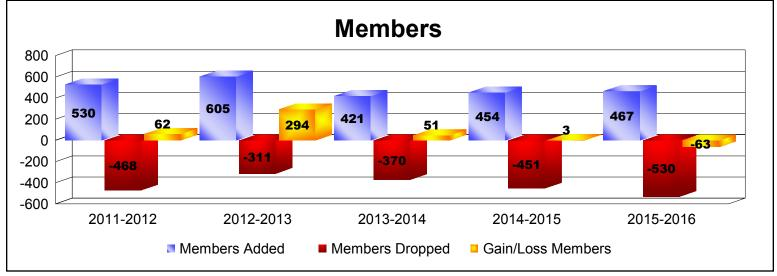
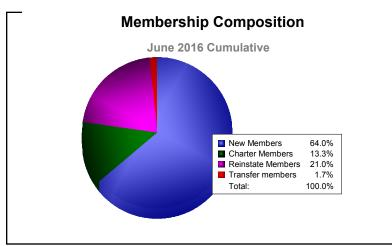
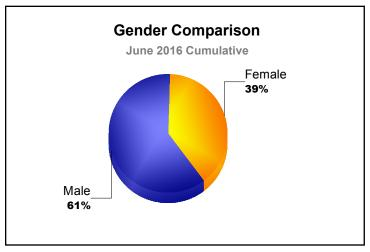
District 300A1 As of June 2016 Cumulative

Year	New Clubs	Dropped Clubs	Gain/ Loss Clubs	New Members	Charter Members	Reinstate Members	Transfer Members	Total Member Added	Total Members Dropped	Gain/ Loss Members
2011-2012	3	-1	2	401	99	21	9	530	-468	62
2012-2013	1	-1	0	531	32	29	13	605	-311	294
2013-2014	3	-2	1	301	93	17	10	421	-370	51
2014-2015	1	-1	0	384	34	18	18	454	-451	3
2015-2016	2	0	2	299	62	98	8	467	-530	-63
Average	2	-1	1	383	64	37	12	495	-426	69









MBR0065 Page 1 of 1 9/15/2016 10:43:07AM